

11.0% Wayne County **Poverty Rate**

County Population: 91,324

Population for whom poverty status is determined:

> Overall 90,405

Population Under 18 18,962

Population 25 & Over 64,679

Population 65 & Over 17,559

Living In Poverty

Individuals 11.0% (9,958)

Children (Under 18) 13.9% (2,646)

Adults 25 & Over 9.7% (6,259)

Adults 65 & Over 8.2% (1,446)

Wayne County **Finger Lakes Community Action**

51 Broad Street Lyons, NY 14489 315-333-4155 www.waynecap.org



Education & Poverty

Education Attainment for



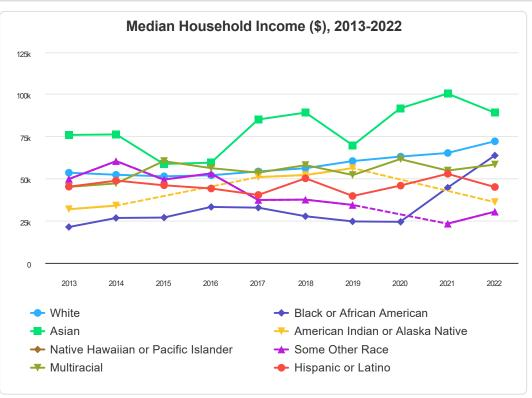
| Total Population | , | Livin |
|------------------|-------|-------|
| No Degree | 9.3% | No De |
| High School | 31.4% | High |
| Associate | 34.2% | Asso |
| Bachelors + | 25.1% | Bach |

ig in Poverty egree 22.1% School 11.3% ciate 8.6% 4.4% elors +

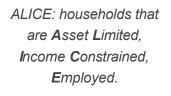
Employment & Poverty

| Living Wage for 1 Adult, 1 Child Hourly Wage for FMR, 2BR Apt Median Income Median Income w/ HS Diploma Male Median Earnings Female Median Earnings | \$37.50 \$22.81 \$46,168 \$38,044 \$42,514 \$31,226 | |
|--|--|--|
|--|--|--|

Median Household Income by Race & Ethnicity



Health Insurance & Poverty



30.7% Households Live Below ALICE Threshold

Total Households: 36,958

ALICE Households by Race & Ethnicity

White 10,367

Black or African American **196**

> Asian **60**

American Indian or Alaska Native **83**

Native Hawaiian or Pacific Islander **No data**

Some Other Race 433

Multiracial **419**

Hispanic or Latino 642

\$ +

No Health Insurance

| Employed | 6.3% |
|------------|-------|
| Unemployed | 18.1% |

Gender & Poverty

Male Female Fe 10.5% (4,771) 11.5% (5,187)

Of those families with Female Heads of Household and Children Present

29.1%

Live in Poverty

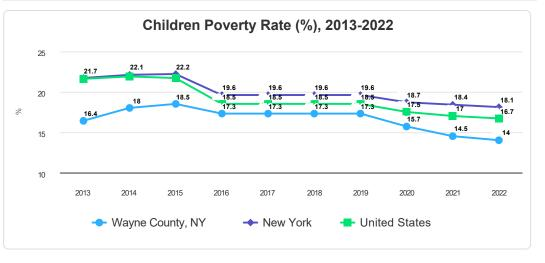
Race, Ethnicity & Poverty

| White | 9.9% (8,036) |
|-------------------------------------|--------------|
| Black or African American | 31.4% (676) |
| Asian | 12.1% (95) |
| American Indian or Alaska Native | 25.6% (40) |
| Native Hawaiian or Pacific Islander | 0.0% (0) |
| Some Other Race | 21.1% (361) |
| Multiracial | 17.1% (750) |
| Hispanic or Latino | 15.8% (684) |

ALICE Household Monthly Survival Budget

| 1 Adult | \$2,427 | 1 Adult and 1 School-age | \$3,726 |
|---------------------|---------|---------------------------|---------|
| 1 Senior Adult | \$2,778 | 2 Adults | \$3,533 |
| 1 Adult and 1 Pre-K | \$4,426 | 2 Adults and 2 School-age | \$5,792 |

Children in Poverty



New York State Community Action Association - www.nyscommunityaction.org